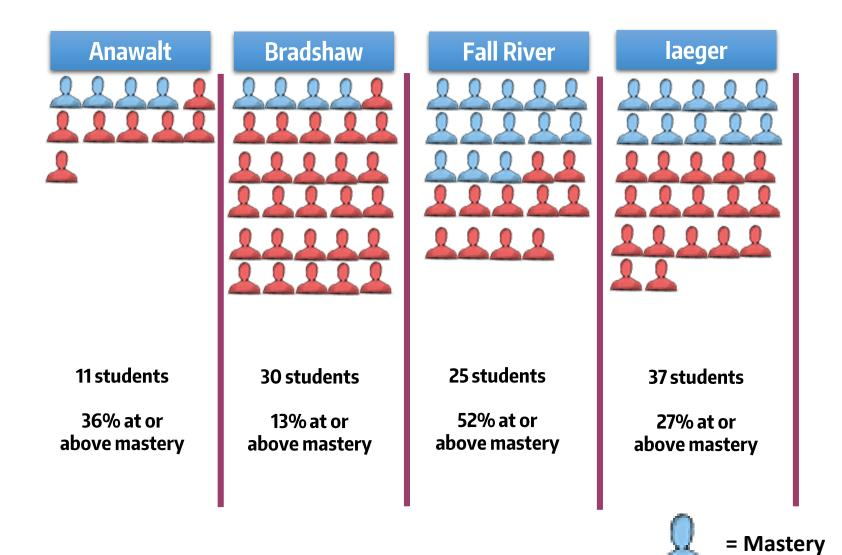
McDowell County Schools

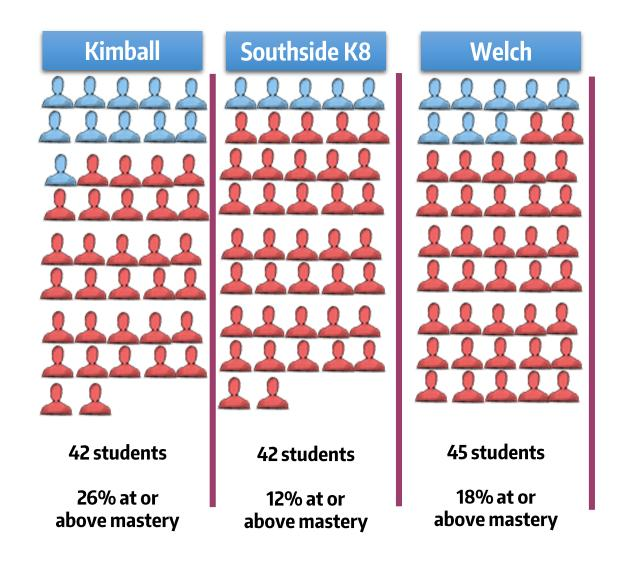
Grade 3 ELA/Literacy Proficiency Rates Chronic Absenteeism 2014 - 2015

	Grade 3 ELA Proficiency			Chronic Absenteeism		
School	# Tested	% Proficient		10th Month Enrollment	# Students 15 or more absences	% Chronically Absent
Anawalt Elementary	11	36%		101	38	38%
Bradshaw Elementary	30	13%		266	60	23%
Fall River Elementary	25	52%		195	23	12%
laeger Elementary	37	27%		282	74	26%
Kimball Elementary	42	26%		277	27	10%
Southside K8	42	12%		481	98	20%
Welch Elementary	45	18%		327	33	10%
Sandy River MS				277	35	13%
Mount View HS				782	78	10%
River View HS				476	140	29%
McDowell County Schools	232	24%		3464	606	17%

All data was provided by McDowell County Schools. Chronic absenteeism is defined as 15 or more absences per academic year.

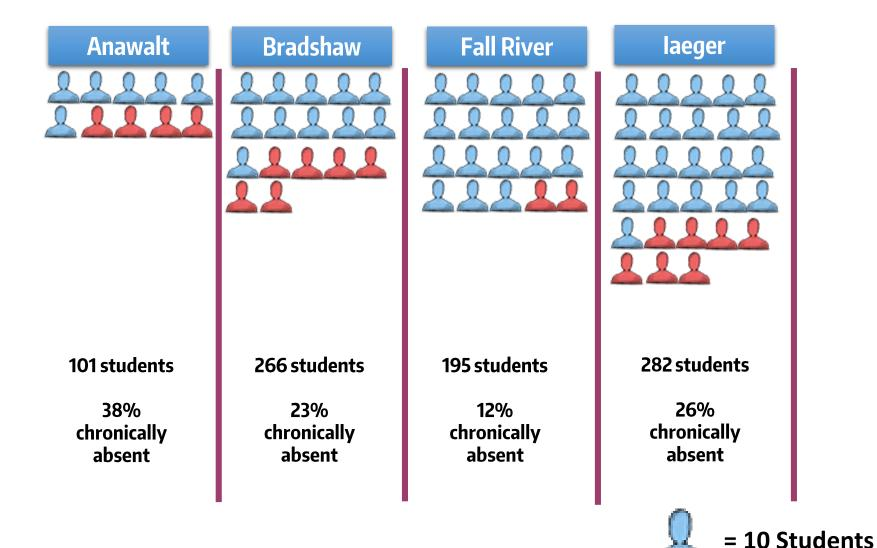


3rd Grade Reading | 2014-15



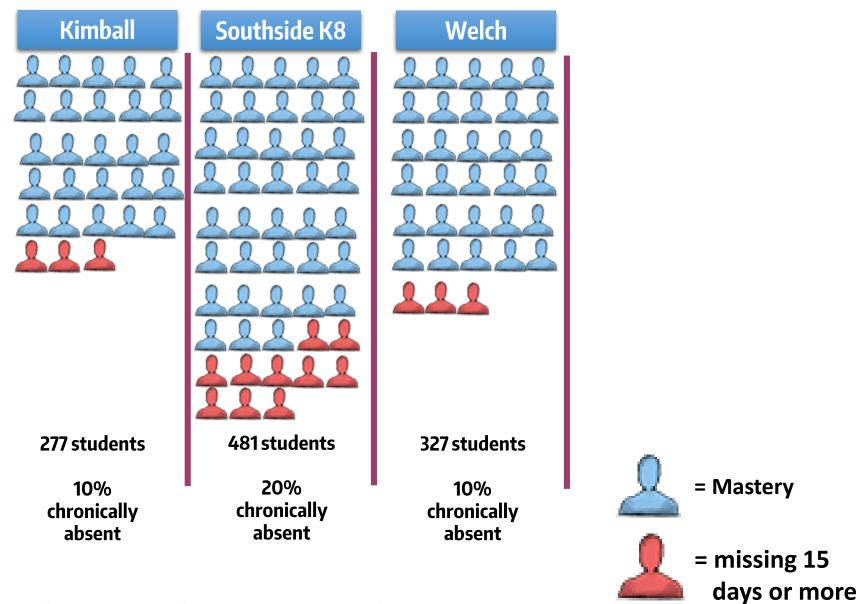


3rd Grade Reading | 2014-15

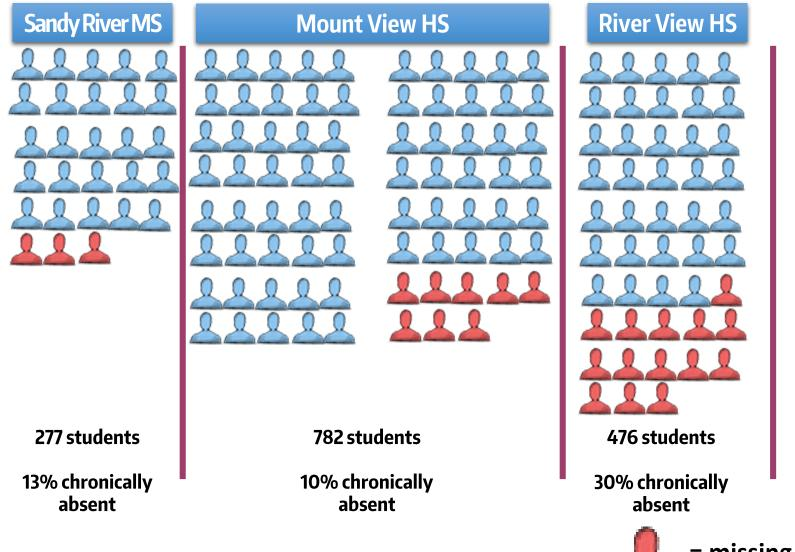


Chronic Absenteeism | 2014-15

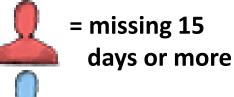




Chronic Absenteeism | 2014-15



Chronic Absenteeism | 2014-15



= 10 students